Initial Report Last Modified: 02/21/2017

1.

# 2. INSTITUTION INFORMATION

Kenyon College	mann radii 000	Gambier	ОН	43022-9623	USA	http://www.kenyon.edu/
IN1. Official Name of Institution:	Main Address	City	State Code	Zip Code	Country	Main World Wide Web (URL) Address

3.

Default - Official Phone			
Area Code	Phone Number		
740	427-5000		
Default - Toll-free Admissions Phone (in-state)			
Area Code	Phone Number		
800	848-2468		
	Default - Toll-free Admissions Phone (out-of-state)		
Area Code	Phone Number		
800	848-2468		

# 4. IN2. Institution Type Select which category most accurately describes your institution.

#	Answer	Bar	Response	%
1	Two-Year College		0	0%
2	Two-Year plus Graduate		0	0%
3	Four-Year College		1	100%
4	Five-Year College		0	0%
5	Comprehensive Institution		0	0%
6	University (offers two or more doctoral programs)		0	0%
7	Upper-Level Institution (with graduate programs)		0	0%
8	Upper-Level Institution (without graduate programs)		0	0%
	Total		1	

#	Answer				Bar	Response	%
1	Certificate					0	0%
2	Diploma					0	0%
3	Transfer Associate Terminal Associate					0	0% 0%
5	Bachelor's					1	100%
6	Post-Bachelor's Certificate					0	0%
7	Master's					0	0%
8	Post-Master's Certificate					0	0%
9	Doctoral degree-research/scholarsh	ip				0	0%
10	Doctoral degree-professional practic	pe e				0	0%
11	Doctoral degree-other					0	0%
6.							
0.							
Text Respons	ie.						
Text Respons							
7. IN4: 9	Student Body Select wh	ich best describes you	r undergraduate body	<i>y</i> .			
# /	Answer				Bar	Response	%
1 N	Men Only					0	0%
2 N	Men Only Undergraduate, Graduate C	oed				0	0%
3 F	Primarily Men					0	0%
	Coeducational					1	100%
	Vomen Only					0	0%
	Vomen Only Undergraduate, Graduat	e Coed				0	0%
	Primarily Women					0	0%
Т	otal					1	
8. IN5:	System Components If				me of the system of which you ons such as a state university		fer to consortia or
Text Respons	se						
9. OR g	ive the name of the inst	itution with which you	are administratively a	ffililated.			
Text Respons	se						
10. IN6:	: Institutional Finances						
a. What is the	market value of the total endowme	nt at your institution as of June 30,	2016?		If reporting sys	stem endowment, check here.	
208850915							
44 .							
11. b.	Indicate the total institu				cal year for each of the four ca s not available, give estimates		igures in WHOLE
		0.3. 001	LAKS Only, Onlit Cen	its. Wilele exact uata i	s not available, give estillates	••	
1 Total instru	ctional expenditures for the 2016	2 Average instructional expend	litures per FTF student for the	3 Total research expenditur	es for the 2016 fiscal year all restricted and u	unrestricted 4 Total library operating	expenditures for the 2016
fiscal year.	ctional expenditules for the 2010	Average instructional expend     2016 fiscal year.	itules per FTE student for the	funds from all sources.	es for the 2010 historyear an resultied and t	fiscal year.	experiultures for the 2010
42020723		24747		463428		3223635	
12	0	4					
-12. IN7:	: Campus Setting a. Sel	ect which best describe	es your campus settir	ng:			
#	Answer		Bar		Response		%
1	Urban				0		0%
2	Suburban				0		0%
3	Small Town				0		0%
4	Rural				1		100%
	TOTAL						
13. b. lf	a major metropolitan a	rea (population over 50	0,000) is easily acces	sible from your camp	us (i.e., within one hour by car	r), identify the major metropol	itan area:
Text Respons	se						
Columbus							

5. IN3: Award Levels [CDS A5] Indicate which award levels are offered by your institution (check all that apply).

14.		
	Default -	
Size of Campus		
1000		
	_	
15.		

1		1	0	1	1.00
10			_		
16.					
d. Name	of nearest commercial airpo	ort:		e. Nearest major highway:	

Interstate 71

Port Columbus International

17. IN8: Founding Year			
Text Response			
1824			

18.	18. PRIVATE				
#	Answer	Bar	Response	%	
1	Private (unspecified)		0	0%	
2	Proprietary		0	0%	
3	Independent (nonprofit)		1	100%	
4	Independent-religous		0	0%	
	Total		1		

# 19. Please list your institution's religious Denomination Text Response

20. OR religious Affiliation			
Text Response			

# 21. PUBLIC

	Answer	Bar	Response	%
1	Public (unspecified)		0	0%
2	Federal		0	0%
3	State		0	0%
4	Province (Canada)		0	0%
5	Commonwealth (Puerto Rico)		0	0%
6	Territory (U. S. Territories)		0	0%
7	County		0	0%
8	District		0	0%
9	City		0	0%
10	State and Local		0	0%
11	State-related		0	0%
	Total		0	

# 22. IN 10: Academic Calendar Select which best describes your institution's academic calendar:

	Answer	Bar	Response	%
1	Semesters		1	100%
2	Trimesters		0	0%
3	Quarters		0	0%
4	4-1-4		0	0%
5	Continuous		0	0%
6	Other		0	0%
	Total		1	

Other

23. Full-Time	
	Default - UNDERGRADUATES Degree seeking, first-time freshmen
Men	
215	
	Default - Other first-year, degree-seeking
Men	
5	
	Default - All other degree-seeking
Men	
540	
	Default - All other undergraduates enrolled in credit courses
Men	
0	
	Default - Total Undergraduates
Men	
760	
	Default - GRADUATE Total Graduate
Men	
-	
	Default - TOTAL ALL STUDENTS
Men	
760	

24. Full-Time	
ZT. 1 ull-1 lille	
	Default - UNDERGRADUATES Degree seeking, first-time freshmen
10/	Detault - UNDERGRADUATES Degree Seeking, inst-time nestimen
Women	
272	
	Default - Other first-year, degree-seeking
Women	
3	
	Default - All other degree-seeking
Women	
653	
	Default - All other undergraduates enrolled in credit courses
Women	
0	
	Default - Total Undergraduates
Women	
928	
	Default - GRADUATE Total Graduate
Women	
-	
	Default - TOTAL ALL STUDENTS
Women	
928	

25. Part-Time	
	Default - UNDERGRADUATES Degree seeking, first-time freshmen
Men	
0	
	Default - Other first-year, degree-seeking
Men	
0	
	Default - All other degree-seeking
Men	
10	
	Default - All other undergraduates enrolled in credit courses
Men	
0	
	Default - Total Undergraduates
Men	
10	
	Default - GRADUATE Total Graduate
Men	
-	
	Default - TOTAL ALL STUDENTS
Men	
10	
<u> </u>	

26. Part-Time
Default - UNDERGRADUATES Degree seeking, first-time freshmen
Women
0
Default - Other first-year, degree-seeking
Women
0
Default - All other degree-seeking
Women
10
Default - All other undergraduates enrolled in credit courses
Women
0
Default - Total Undergraduates
Women
10
Default - GRADUATE Total Graduate
Women
-
Default - TOTAL ALL STUDENTS
Women
10
27
27.

b. Total all undergraduates:

28.	
	ult - RACIAL/ETHNIC CATEORY Nonresident aliens
Number of Undergraduates 76	
	Default - Hispanic/Latino
78 Defat	uit - Black or African American, non-Hispanic/Latino
Number of Undergraduates	
Number of Undergraduates	Default - White, non-Hispanic/Latino
1232	American Indian or Alaska Native, non-Hispanic/Latino
Number of Undergraduates	American maint of America Mustre, note his peniotica mo
	Default - Asian, non-Hispanic/Latino
Number of Undergraduates 31	
Default - Nat Number of Undergraduates	ive Hawaiian or other Pacific Islander, non-Hispanic/Latino
D	efault - Two or more races, non-Hispanic/Latino
Number of Undergraduates	
Number of Undergraduates	Default - Race/ethnicity unknown
52	Default - TOTAL
Number of Undergraduates	Dorault - 1 OTAL
688	
29. b. From how many U.S. states and territories (including D.C and Pur	erto Rico; for Canadian schools: provinces and territories) do current undergraduates come?
Text Response	
50	
30. c. From how many foreign countries do current undergraduates cor	ne?
Text Response	
15	
31 d Percent of degree-seaking undergraduates who are from out-of-s	tate (exclude international/nonresident aliens from the numerator and denominator): [CDS F1]
	nate (exclude international/nonresident aliens from the numerator and denominator). [ODS F1]
Text Response 35	
32. e. Percent of degree-seeking undergraduates age 25 and older [CDS	S F1]
Text Response	
33. f. Provide the number of students who enrolled as degree-seeking t	ransfer students in fall 2016 [CDS D2]
Text Response	
3	
	ne, first-time bachelor's (or equivalent) degree-seeking undergraduate students woh entered in fall 2015
forces, foreign aid service of the federal government or official church	students who departed for the following reasons: death, permanent disability, or service in the armed missions. No other adjustments to the initial cohort should be made.a. For the cohort of all full-time entered your institution as freshmen in fall 2015 (or the preceding summer term), what percentage was
	entered your institution as freshmen in fall 2015 (or the preceding summer term), what percentage was date your institution calculates its official enrollment in fall 2016?
Text Response	
32	

-					_			_			_			
	EN4. Freshman						_							
	erage high school GPA of a [CDS C12]	all degree-seeking fir	st-time, first-yea	r (freshmen) student:	s who submitted	Check here if you GPA above	reported "	weighted" avera	age high school	b. Percentage of GPA: [CDS C12		, first-year (freshmen) s	tudents who submit	ted high school
200													, ,	
36	c. Percentage	of all degree-s		rtime, first-ye								the following rai	nges (report i	nformation
Percei	nt in top tenth of high scho	ool graduating class	Percent in top	quarter of high scho	ool graduating cl	Percent in top	p half of hig	ıh school gradua	ating class Pe	rcent of total first	-time, first-year	(freshman) students who	o submitted high scl	hool class rank
37.	d. Give the num	ber of degree	-seeking fir	st-time, first-y	ear (freshn	nen) students	in each	of the foll	lowing cate	gories:				
Nation 7	nal Merit Scholars		:	Senior class preside	nts			Student gover	rnment officers			Valed	ictorians	
38.	. EN5. Persistend	e Number of	degrees awa	arded by your	institution	from July 1. 2	2015. to	June 30. 2	2016 [DCS B	31.				
				Postbachelor's certif			-master's c			research/scholars	ship Doctora	al degrees-professional i	practice Doctor	al degrees-other
		480												
39.	. EN6. For Two-Y	ear Institution	s [CDS B12	:-B21] Please	provide da	ta for the 2013	cohort	if availabl	le. If 2013 co	hort data a	re not avai	lable, provide da	ta for the 201	1 cohort.
Cohort	a. Initial 2013 cohort, total of first-time, full-	b.Of the initial 20	13 cohort, how ma	any did not persist ar ermanent disability.	nd did not gradua	c. Final 2013 co after adjusting allowable exclu	ohort, for	d. Completers of less	of e. Complete	rs of f: Co	ompleters of grams of at	g. Completers of programs of at least to but less than four-yea within 150% of normal	h. Total vo transfers-out rs (within three	i: Total
Year	time degree/certificate- seeking students:	armed forces, for church missions	reign aid service ; total allowable e	any did not persist ar ermanent disability, of the federal govern xclusions:	ment, or official	allowable exclu (Subtract line b line a):	sions from	d. Completers of programs of les than two years duration (total):	of programs of two years w percent of n time:	thin 150 leas ormal than (tota	ompleters of grams of at t two but less four years I):	but less than four-yea within 150% of normal time:	years) to othe institutions:	transfers to two-year institutions:
40.	. EN7. Associate	Degree Grad	uate Career	Data										
_	percentage of students co				ic year went dire	ctly on to a four-year	r institution	?				_		
41.	EN6: For Four-\	'ear Institution	ns [CDS B4	-B11] Please p	provide dat	a for the 2010	cohort	if available	e. If 2010 co	hort data ar	e not avail	able, provide da		
Cohort Year	a. Initial 2010 cohort, to first-time, full-time bachelor's (or equival degree-seeking	otal b. Of the initinot graduate disability, or	al 2010 cohort, he for the following service in the arr	ow many did not pers reasons: death, pern ned forces, foreign a ficial church mission:	ist and did nanent id service of	c. Final 2010 cohort, after adjusting for allowable exclusions	d. Of the how ma the prog	e initial cohort, ny completed gram in four r less (by	e. Of the initial completed the than four years	cohort, how many program in more but in five years ust 31, 2014 but b	f: Of the complete or than five	initial cohort, how many ed the program in more years but in six years o er August 31, 2015 but b	g: Total graduating within six	h. Six year graduation rate for 2010
2009	degree-seeking undergraduate studer 483	the federal g ats: allowable ex	overnment, or off clusions:	ficial church mission		(Subtract line b form line a):	years or August	r less (by 31, 2014):	less (after Aug August 31, 201	ust 31, 2014 but b 5):	y less (afte August 3	er August 31, 2015 but b 11, 2016):	years (sum of lines d, e, and f):	cohort (line g divided by line c):
	100						120						101	
42.	EN7. Bachelor's	Degree Grad	uate Career	Data Data										
What p	percentage of students co	mpleting a bachelor'	s program in the	last academic year v	vent directly on t	o a graduate/profess	ional schoo	ol?						

% Associate	Default - Agriculture
% Associate	Default - Natural resources and conservation
% Associate	
% Associate	Default - Architecture
***************************************	
W. Associate	Default - Area, eithric, and gender studies
	Default - Communication/journalism
% Associate	
% Associate	Default - Communication technologies
• % Associate	Default - Computer and information sciences
	Default-Personal and culinary services
% Associate	
%.Associate	Default - Education
• % Associate	
** Associate	Default - Engineering
	Default - Engineering technologies
- N Associate	Witten: Wignering Wittenger
** Associate	Default - Foreign languages, literatures, and linguistics
% Associate	Default-Family and consumer sciences
	Default a andreasi etudes
N. Associate	Default-Lawlegal studes
N. Associate	Default - English
% Associate	
· % Associate	Default - Liberal artsigeneral studies
•	
% Associate	Onfault - Library science
	Oelbult - Biological life sciences
% Associate	
- % Associate	Default - Mathematics and statistics
% Associate	
N. Associate	Default - Military science and military technologies
	Default - Interdisciplinary studies
% Associate	
	Default - Parks and recreation
% Associate	
% Associate	Default - Philosophy and religious studies
% Associate	Default - Theology and religious vocations
- % Associate	Default - Physical sciences
% Associate	
N. Associate	Default - Science technologies
	Default-psychology
% Associate	
Dri W. Associate	fault - Homeland security, law enforcement, fireflighting, and protective services
% Associate	
N. Associate	Default - Public administration and social services
	Ontrolt - Social sciences
% Associate	
N. Associate	Default - Construction trades
% Associate	
N. Associate	Default - Mechanic and repair technologies
. % Associate	Default - Precision production
% Associate	Default - Transportation and materials moving
% Associate	Default - Visual and performing arts
**************************************	
- % Associate	Default - Health professions and related programs
•	Default - Business Imarketing
% Associate	
N. Associate	Default - History
% Associate	
% Associate	Default - Other
	Default-TOTAL
% Associate	

44.		
% Bachelor	Default - Agriculture	
- W Bachelor	Default - Natural resources and conservation	
% Bachelor	Default - Architecture	
% Bachelor		
	Default - Area, ethnic, and gender studies	
1 % Bachelor	Default - Communicationjournalism	
% Bachelor	Default - Communication technologies	
v, sachsor - % Bachdor	Default - Computer and information sciences	
% Bachelor		
- % Bachelor -	Default - Personal and culinary services	
% Bachelor	Default - Education	
% Bachelor	Default-Engineering	
% Bachelor	Default - Engineering technologies	
% Bachdor % Bachdor	Default - Foreign languages, literatures, and linguistics	
% Bachelor		
9 % Bacholor -	Default - Family and consumer sciences	
% Bachelor	Default - Lawlegal studes	
% Bachelor	Default - English	
% Bachelor	Default - Liberal ansigeneral studies	
% Bachelor		
% Bachelor	Default - Library science	
% Bachelor	Default - Biological Me sciences	
10 % Bachelor	Default-Mathematics and statistics	
3 % Bachelor	Default - Military science and military technologies	
% Bachelor % Bachelor	Default - Interdisciplinary studies	
% Bachelor 10		
10 % Bachelor	Default - Parks and recreation	
% Bachelor	Default - Philosophy and religious studies	
3 % Bachelor	Default - Theology and religious vocations	
% Bachelor	Default - Physical sciences	
% Bachelor 3	Definit -Channe technologia	
3 % Bachelor •	Default - Science technologies	
% Bachelor	Default - psychology	
7 % Bachelor	Default - Homeland security, law enforcement, firefigiting, and protective services	
% Bachelor	Default - Public administration and social services	
% Bachelor % Bachelor	Default - Social sciences	
% Bachelor 24		
24 % Bachelor -	Default - Construction trades	
% Bachelor	Default - Wechanic, and repair technologies	
% Bachelor	Orfault - Precision production	
• % Bachelor	Default - Transportation and materials moving	
% Bachelor - % Bachelor	Default - Visual and performing arts	
% Bachelor		
13 % Bachelor	Default - Health professions and related programs	
% Bachelor	Default - Businessimarketing	
% Bachelor	Default - History	
% Bachelor 4 % Bachelor	Default-Other	
% Bachelor 100	Default-TOTAL	

45.		
CIP Category	Default - Agriculture	
01	Default - Natural resources and conservation	
CIP Category	OPENDIX - PISSUA I ESSOALES AND CONSTITUTION	
03 CIP Category	Default - Architecture	
CIP Category 04		
04 CIP Category	Default - Area, ethnic, and gender studies	
05	Default - Communication/journalism	
CIP Category		
CIP Category	Default - Communication technologies	
10	Default - Computer and information sciences	
CIP Category		
CIP Category	Default - Personal and culinary services	
12 CIP Category	Default - Education	
CIP Category		
CIP Category	Default - Engineering	
14	Default - Engineering technologies	
CIP Category	Witten - Lightering Wittenager	
15	Default - Foreign languages, literatures, and linguistics	
CIP Catagory 16	Default - Family and consumer sciences	
CIP Category	Detail Family and consumer scences	
19 CIP Category	Default - Lawlegal studes	
22		
CIP Category	Default - English	
23	Default - Liberal artsigeneral studies	
CIP Category 24		
CIP Category	Default - Library science	
25 CIP Category	Defaut - Biological life sciences	
CIP Category 26		
26 CIP Category	Default - Mathematics and statistics	_
27	Default + Military science and military technologies	
CIP Category 28 and 29		
CIP Category	Default - Interdisc jolinary studies	
30	Default - Parks and recreation	
CIP Category 31		
CIP Category	Default - Philosophy and religious studies	
38	Default - Theology and religious vocations	
CIP Category 39		
CIP Category	Default - Physical sciences	
40	Default + Science technologies	
CIP Category	•	
41 CIP Category	Default - psychology	
42	Outch Unrahad annih berefarenset forfaktional and a services	
CIP Category	Default - Homeland security, law enforcement, fireflighting, and protective services	
43 CIP Category	Default - Public administration and social services	
CEP Catagory 44		
44 CIP Category	Default - Social sciences	
45	Default - Construction trades	
CIP Category 46		
	Default - Mechanic and repair technologies	
47 CIP Category	Default - Precision production	
CIP Category 48		
48 CIP Category	Default - Transportation and materials moving	
49 CIP Category	Default - Visual and performing arts	
50		
	Default - Health professions and related programs	
51 CIP Category	Default - Business/marketing	
52		
CIP Category	Default - History	
S4 CIP Category	Default - Other	
CIP Category	Default-TOTAL.	

			Default - Total applied		
0					
			Default - Total admitted		
-			_		
7.					
			Default - Total applied		
nen					
7			Defectly Tetal advisors		
			Default - Total admitted		
men					
8.					
			Default - Total applied		
7					
			Default - Total admitted		
al					
2					
			_		
9. b.	Does your institution	on offer and Early Do	ecision Plan [CDS C21]	?	
#	Answer	Bar		Response	%
1	Yes			1	100%
2	No			0	0%
	Total			1	

Total admitted
241

51. c. Does your institution offer an Early Action Plan [CDS C22]?							
#	Answer	Bar	Response	%			
1	Yes		0	0%			
2	No		1	100%			
Total 1							

52. Please provide the numbers of students who applied and were admitted in fall 2016 as Early Action applicants:								
Total applied	Total admitted							
53. d. Does your institution	have a policy of placing students on a wait list	[CDS C2]?						
# Answer	Bar	Response	%					
1 Yes		1	100%					
2 No Total		0 1	0%					
Total		'						
54. Please provide the num	bers of students who were placed on, who acc	epted a place on, and were admitted in f	all 2016 from a wait list:					
Total placed on wait list 2579	Total who accepted a place on wait list  971	Total wait-listed students admitted  15						
25/9	371	15						
55.								
Require for all	Default - Written essay or person	al statement						
X								
Default - Transcript of high school record								
Require for all								
X								
Default - Interview  Require for all								
Require for all -								
	Default - Letter(s) of recomm	endation						
Require for all								
-								
Require for all	Default - Minimum high school GPA	(on 4.0 scale)						
- Kequire for all								
Default - Other requirements								
Require for all								
X	X							

56.
Default - Written essay or personal statement
Recommend for all
Default - Transcript of high school record  Recommend for all
-
Default - Interview
Recommend for all
x
Default - Letter(s) of recommendation
Recommend for all
Default - Minimum high school GPA (on 4.0 scale)
Recommend for all
-
Default - Other requirements
Recommend for all
-
57.
Default - Written essay or personal statement
Require for some
-
Default - Transcript of high school record
Require for some -
Default - Interview
Require for some
-
Default - Letter(s) of recommendation
Require for some
Default - Minimum high school GPA (on 4.0 scale)
Require for some
-
Default - Other requirements
Require for some
-

_															
5	3.														
				Defau	ılt - W	ritten	essay	or pe	rsona	al stat	ement				
(Sp	(Specify below)														
-															
	Default - Transcript of high school record														
(Spe	(Specify below)														
-															
	Default - Interview														
(Sp	(Specify below)														
-															
	Default - Letter(s) of recommendation														
(Sp	(Specify below)														
-															
	Default - Minimum high school GPA (on 4.0 scale)														
(Sp	(Specify below)														
-															
					De	fault -	Othe	r requ	ireme	nts					
(Spe	ecify below)														
cour	selor recommendation														
59	9. b. Give the application	fee	for	you	r ins	stitu	tion	[CE	os c	:13]					
Tex	t Response														
0															
6	D. ApplicationClosingDate	еМС	ITNC	Н											
#	Question	1	2	3	4	5	6	7	8	9	10	11	12	Total Responses	Mean
1	a. fall freshman	1	0	0	0	0	0	0	0	0	0	0	0	1	1.00

#	Question	1	2	3	4	5	6	7	8	9	10	11	12	Total Responses	Mean
1	a. fall freshman	1	0	0	0	0	0	0	0	0	0	0	0	1	1.00
2	b. out-of-state fall freshmen	0	0	0	0	0	0	0	0	0	0	0	0	0	0.00
5	c. Early Decision plan	0	0	0	0	0	0	0	0	0	0	1	0	1	11.00
6	d. Other Early Decision plan	1	0	0	0	0	0	0	0	0	0	0	0	1	1.00
7	e. Early action	0	0	0	0	0	0	0	0	0	0	0	0	0	0.00
8	f. Transfer	0	0	0	1	0	0	0	0	0	0	0	0	1	4.00

61.
Default - a. fall freshman
Continuous
-
Default - b. out-of-state fall freshmen
Continuous
-
Default - c. Early Decision plan
Continuous
-
Default - d. Other Early Decision plan
Continuous
-
Default - e. Early action
Continuous
-
Default - f. Transfer
Continuous
-

6	62. NotificationDateMONTH														
#	Question		2	3	4						10	11	12	Total Responses	Mean
1	a. fall freshman	0	0	0	1	0	0	0	0	0	0	0	0	1	4.00
2	b. out-of-state fall freshmen	0	0	0	0	0	0	0	0	0	0	0	0	0	0.00
5	c. Early Decision plan	0	0	0	0	0	0	0	0	0	0	0	1	1	12.00
6	d. Other Early Decision plan	0	1	0	0	0	0	0	0	0	0	0	0	1	2.00
7	e. Early action	0	0	0	0	0	0	0	0	0	0	0	0	0	0.00
8	f. Transfer	0	0	0	0	1	0	0	0	0	0	0	0	1	5.00

63.										
Default - a. fall freshman										
ontinuous										
Default - b. out-of-state fall freshmen ontinuous										
Default - c. Early Decision plan										
ontinuous										
Default - d. Other Early Decision plan										
ontinuous										
Default - e. Early action ontinuous										
Default - f. Transfer										
Continuous										
64. ApplicationClosingDate DAY										
Question 1 2 3 4 5 6 7 8 9 10 11 12 13 14 15 16 17 18 19 20 21 22 23 24 25 26 27 28 29 30 31 Total R	lesponses Mean									
a. fall freshman 0 0 0 0 0 0 0 0 0 0 0 0 0 0 0 0 0 0 0	1 15.00 0 0.00									
c.Early Decision plan 0 0 0 0 0 0 0 0 0 0 0 0 0 0 0 0 0 0 0	1 15.00									
id Other Early Decision plan 0 0 0 0 0 0 0 0 0 0 0 0 0 0 0 0 0 0 0	1 15.00 0 0.00									
Transfer 1 0 0 0 0 0 0 0 0 0 0 0 0 0 0 0 0 0 0	1 1.00									
65. NotificationDateDAY										
0.0000000000000000000000000000000000000	Non									
a.fall freshman	tesponses Mean 1 1.00									
b. out-of-state fall freshmen 0 0 0 0 0 0 0 0 0 0 0 0 0 0 0 0 0 0 0	0 0.00 1 15.00									
d. Other Early Decision plan 1 0 0 0 0 0 0 0 0 0 0 0 0 0 0 0 0 0 0	1 1.00									
e Early action 0 0 0 0 0 0 0 0 0 0 0 0 0 0 0 0 0 0 0	0 0.00 1 15.00									
66. AD4. Admission Policies a. Indicate your high school completion requirement for entering students [CDS C3]:										
# Answer Bar Response 1 1. High school diploma is required and GED is accepted 1	% 100%									
2 2. High school diploma is required and GED is not accepted 0	0%									
3         3. High school diploma or equivalent is not required         0           Total         1	0%									
67. b. If your high school completion requirement is different for a particular program or group of students, indicate which requirement (1, 2, or 3 above) appli the program or group:	es and specify									
equirement Program or group										
68. c. Choose yes or no for each of the following in accordance with your institution's admissions policies.										
# Question Yes No Total Responses	Mean									
1     Early Admission     1     0     1       2     Deferred Admission     1     0     1	1.00 1.00									
3 International Baccalaureate accepted 1 0 1	1.00									
4         Open Admission         0         1         1           5         Preferential Admission         0         1         1	2.00									
69. d. If your institution has an open admissions policy that applies only to certain programs or student groups, please describe: [CDS C6]										
ext Response										
70 %										
70. e. if your institution has a preferential admission policy (gives first or special consideration to qualified students in certain geographical, religious, or othe on institutional support or control), please indicate which group(s) are given preference:	r groups based									
ext Response										

#			арр				
	Answer		Bar		Response		%
1	Yes				1		100%
2	No				0		0%
	Total				1		
Place	e check marks in the appropriate box	es below to re	flect your institutio	n's policies for use in adn	nission for Fall 2018:		
Questio		Require	Recommend	Require for Some	Consider if Submitted	Not Used	Total Responses
SAT Only		0	0	0	0	0	0
ACT Onl		0	0	0	0	0	0
		0	0	0	0	0	1 0
	d SAT Subject Tests or ACT bject Tests	0	0	0	0	0	0
Other	ujedi Tesis	0	0	0	0	0	0
Outer		Ū	0	Ū	Ū	Ü	0
nswer						Bar	Response
	ere if your institution has an official Test-Optional Admission who choose to submit them.	Policy but makes use	of SAT, ACT, SAT Subject Tes	sts, or other standardized test scores in a	Imission decisions for first-time, first-year		0
4. с.	If your institution will make use of the				ee-seeking applicants for fall the admissions process): [CI		ate which ONE of th
						•	
A	Answer			Bar		Response	%
1.	. ACT with writing required					0	0%
	2. ACT with writing recommended					0	0%
3.	B. ACT with or without writing accepted					1	100%
4.	I. n/a					0	0%
75. I	f your institution will make use of the followin		sion decisions for f				
		g applies (reg			e-seeking applicants for fall 2 ed in the admissions process		te which ONE of the
An		g applies (reg				s):	te which ONE of the
	1swer	g applies (reg			ed in the admissions process	Response	%
1. S	nswer SAT with Essay component required	g applies (reg			ed in the admissions process	s):	
1. S 2. S	1swer	g applies (reg			ed in the admissions process	Response	% 0%
1. S 2. S	nswer SAT with Essay component required SAT with Essay component recommended SAT with or without Essay component accepted	g applies (reg			ed in the admissions process	Response 0 0	% 0% 0%
1. S 2. S 3. S	nswor SAT with Essay component required SAT with Essay component recommended SAT with or without Essay component accepted n/a	g applies (reg			ed in the admissions process	Response 0 0 1	% 0% 0% 100%
1. S 2. S 3. S 4. n	nswor SAT with Essay component required SAT with Essay component recommended SAT with or without Essay component accepted n/a		ardless of whether	the Essay score will be us	ed in the admissions process	Response 0 0 1	% 0% 0% 100%
1. S 2. S 3. S 4. n Tota	nswer SAT with Essay component required SAT with Essay component recommended SAT with or without Essay component accepted n/a tal		ardless of whether	the Essay score will be us	ed in the admissions process	Response 0 0 1 1 0	% 0% 0% 100%
1. S 2. S 3. S 4. n Tota	nswer SAT with Essay component required SAT with Essay component recommended SAT with or without Essay component accepted n/a tal lease indicate how your institution wil		ardless of whether	the Essay score will be us	ed in the admissions process  Bar  by [CDS C8C]	Response 0 0 1 1 0	0% 0% 0% 100% 0%
1. S 2. S 3. S 4. n Tota  d. Pla  Que For a	nswer SAT with Essay component required SAT with Essay component recommended SAT with or without Essay component accepted n/a tal  lease indicate how your institution will estion admission placement		ardless of whether	ponent; check all that app  SAT essay  0 0	Bar  By [CDS C8C]  ACT essay 0 0	Response 0 0 1 1 0	70 0% 0% 0% 0% 0% 0% 0% 0% 0% 0% 0% 0% 0%
1. S 2. S 3. S 4. n Tota  d. Pla  Quee For a For p	nswer SAT with Essay component required SAT with Essay component recommended SAT with or without Essay component accepted n/a tal  lease indicate how your institution will estion admission placement advising		ardless of whether	ponent; check all that app  SAT essay  0 0 0	Bar  (y [CDS C8C]  ACT essay  0 0 0	Response 0 0 1 1 0	70% 0% 100% 0% 0% 0% 0% 0% 0% 0% 0% 0% 0% 0% 0%
1. S 2. S 3. S 4. n Tota  d. Pla  Que For a For a In pla	nswor  SAT with Essay component required  SAT with Essay component recommended  SAT with or without Essay component accepted  n/a  tal  lease indicate how your institution will  estion  admission  placement  advising  lace of an application essay		ardless of whether	ponent; check all that app  SAT essay  0 0 0 0	Bar  Y [CDS C8C]  ACT essay  0 0 0 0	Response 0 0 1 1 0	70% 0% 100% 0% 0% 0% 0% 0% 0% 0% 0% 0% 0% 0% 0%
1. S 2. S 3. S 4. n Tota  d. Pla  Que For a For p For a In pla As a	nswer SAT with Essay component required SAT with Essay component recommended SAT with or without Essay component accepted n/a tal  lease indicate how your institution will estion admission placement advising lace of an application essay a validity check on the application essay		ardless of whether	ponent; check all that app  SAT essay  0 0 0 0 0	Bar  Y [CDS C8C]  ACT essay  0  0  0  0  0	Response 0 0 1 1 0	70 0% 0% 100% 0% 0% 100% 0% 0% 0% 0% 0% 0% 0% 0% 0% 0% 0% 0%
1. S 2. S 3. S 4. n Tota  d. Pla  Que For a For p For a In pla As a No c	nswer SAT with Essay component required SAT with Essay component recommended SAT with or without Essay component accepted n/a tal  lease indicate how your institution wil estion admission placement advising lace of an application essay a validity check on the application essay college policy as of now		ardless of whether	ponent; check all that app  SAT essay  0 0 0 0 0	y [CDS C8C]  ACT essay  0 0 0 0 0	Response 0 0 1 1 0	70 0% 0% 100% 0% 0% 100% 0% 0% 0% 0% 0% 0% 0% 0% 0% 0% 0% 0%
1. S 2. S 3. S 4. n Tota  d. Pla  Queen For a For p For a In pla As a No c	nswer SAT with Essay component required SAT with Essay component recommended SAT with or without Essay component accepted n/a tal  lease indicate how your institution will estion admission placement advising lace of an application essay a validity check on the application essay		ardless of whether	ponent; check all that app  SAT essay  0 0 0 0 0	Bar  Y [CDS C8C]  ACT essay  0  0  0  0  0	Response 0 0 1 1 0	70 0% 0% 100% 0% 100% 0% 100% 0% 100% 0 0 0 0
d. Ple  Que For a In pln As a No c	nswer SAT with Essay component required SAT with Essay component recommended SAT with or without Essay component accepted n/a tal  lease indicate how your institution wil estion admission placement advising lace of an application essay a validity check on the application essay college policy as of now	II use the SAT	or ACT essay com	ponent; check all that app  SAT essay  0 0 0 0 1	Bar  By [CDS C8C]  ACT essay  0 0 0 0 1	Response 0 0 1 1 0	70 0% 0% 100% 0% 0% 100% 0% 0% 0% 0% 0% 0% 0% 0% 0% 0% 0% 0%
1. S 2. S 3. S 4. n Tota  Cue For a For p For a No c Not t	nswer  SAT with Essay component required  SAT with Essay component recommended  SAT with or without Essay component accepted  n/a  tal  Lease indicate how your institution will  estion  admission  placement  advising  lace of an application essay  a validity check on the application essay  college policy as of now  using essay component	II use the SAT	or ACT essay com	ponent; check all that app  SAT essay  0 0 0 0 1	Bar  By [CDS C8C]  ACT essay  0 0 0 0 1	Response 0 0 1 1 0	70 0% 0% 100% 0% 0% 100% 0% 0% 0% 0% 0% 0% 0% 0% 0% 0% 0% 0%
1. S. 2. S. 3. S. 4. n Total T	nswer  SAT with Essay component required  SAT with Essay component recommended  SAT with or without Essay component accepted  n/a  tal  Lease indicate how your institution will  estion  admission  placement  advising  lace of an application essay  a validity check on the application essay  college policy as of now  using essay component	II use the SAT	or ACT essay com	ponent; check all that app  SAT essay  0 0 0 1 1 ores, what percentage subs	Bar  By [CDS C8C]  ACT essay  0 0 0 0 1	Response 0 0 1 1 0	70 0% 0% 100% 0% 0% 100% 0% 0% 0% 0% 0% 0% 0% 0% 0% 0% 0% 0%
d. Ple  Queen  Guena  G	nswer SAT with Essay component required SAT with Essay component recommended SAT with or without Essay component accepted n/a tal  lease indicate how your institution wil estion admission placement advising lace of an application essay a validity check on the application essay college policy as of now using essay component  If the freshmen (or entering students)	II use the SAT	or ACT essay com	ponent; check all that app  SAT essay  0 0 0 0 1 1  ACT scores	Bar  By [CDS C8C]  ACT essay  0 0 0 0 1	Response 0 0 1 1 0	70tal Responses 0 0 0 0 0 0 0 0 0 0 0 0 0
d. Plot  Que For a lin plot As a a No co Note  Mont	nswer SAT with Essay component required SAT with Essay component recommended SAT with or without Essay component accepted n/a tal  lease indicate how your institution wil estion admission placement advising lace of an application essay a validity check on the application essay college policy as of now using essay component  If the freshmen (or entering students)	II use the SAT	or ACT essay com	ponent; check all that app  SAT essay  0 0 0 0 1 1  ACT scores	Bar  Y [CDS C8C]  ACT essay  0 0 0 1 mitted: [CDS C9]	Response 0 0 1 1 0 1	Total Responses 0 0 0 0 0 0 0 0 0 0 0 0 0 0 0 2
1. S 2. S 3. S 4. n. n Total  d. Pld  Que For a for p for p for a ln pli As a No c Note  Note  Mont	nswer SAT with Essay component required SAT with Essay component recommended SAT with or without Essay component accepted n/a tal  lease indicate how your institution wil estion admission placement advising lace of an application essay a validity check on the application essay college policy as of now using essay component  If the freshmen (or entering students)	Il use the SAT	or ACT essay com	ponent; check all that app  SAT essay  0 0 0 0 1 1  ACT scores 55	ed in the admissions process  Bar  Ty [CDS C8C]  ACT essay  0 0 0 1 1  mitted: [CDS C9]	Response 0 0 1 1 0 1	Total Responses 0 0 0 0 0 0 2

79. Day						
# Question		1 2 3 4 5 6 7	8 9 10 11 12 13	3 14 15 16 17 18	19 20 21 22 23 24 25	26 27 28 29 30 31 Total Responses Mean
term admission	easoning Test or ACT scores must be received for t	fall- 0 0 0 0 0 0 0	0 0 0 0 0 0	0 1 0 0 0	0 0 0 0 0 0 0	0 0 0 0 0 0 1 15.00
b. Latest date by which SAT Su admission	bject Test scores must be received for fall-term	0 0 0 0 0 0 0	0 0 0 0 0 0	0 1 0 0 0	0 0 0 0 0 0 0	0 0 0 0 0 0 1 15.00
80. SAT						
			Default - SAT Critical Rea			
200-299	300-399	400-499	500-599		600-699	700-800
0	0	2	14 Default - SAT Math		39	45
200-299	300-399	400-499	500-599		600-699	700-800
0	0	2	20		50	28
			Default - SAT Writing			
200-299	300-399	400-499	500-599		600-699	700-800
0	0	2	13		41	44
81. ACT						
			Default - ACT Composi	te		
	6-11	12-17	18-23		24-29	30-36
0	0	0	0		28	72
82.						
02.						
		Default - 2	016 enrolled first-year degree	e-seeking students		
SAT Critical Reading		SAT Math			ACT Composit	
676		658	675		31	
83.						
00.						
			Default - SAT Critical Rea	ding		
25th Percentile						
620						
			Default SATMath			

83.
Default - SAT Critical Reading
25th Percentile
620
Default - SAT Math
25th Percentile
610
Default - SAT Verbal
25th Percentile
630
Default - ACT Composite
25th Percentile
29

04	
84.	
Default - SAT Critical Reading	
75th Percentile	
730	
Default - SAT Math	
75th Percentile	
710	
Default - SAT Verbal	
75th Percentile	
730	
Default - ACT Composite	
75th Percentile	
33	

# 85. AD8 Entrance Difficulty Level Listed below are five levels of entrance difficulty based on the percentage of applicants accepted, high school class rank, and standardized test scores. Refer to the instructions document for definitions and enter your assessments below.

#	Question							
1	Overall (for all or most)	1	0	0	0	0	1	1.00
2	Out-of-state (if different than overall)	0	0	0	0	0	0	0.00
3	Transfers	1	0	0	0	0	1	1.00
4	Specific group or program:	0	0	0	0	0	0	0.00

Specific group or program

# 86. AD9. Relative importance of each of the following academic and nonacademic factors in your first-time, first-year, degree-seeking (freshman) admission decisions [CDS C7]. Academic

	Question						
1	Rigor of secondary school record	1	0	0	0	1	1.00
2	Class rank	0	1	0	0	1	2.00
3	Academic GPA	1	0	0	0	1	1.00
4	Standardized test scores	0	1	0	0	1	2.00
5	Application essay	1	0	0	0	1	1.00
6	Recommendation	1	0	0	0	1	1.00

#### 87. Non-academic

#	Question	Very Important		Considered	Not Considered	Total Responses	Mean
1	Interview	0	1	0	0	1	2.00
2	Extracurricular activities	0	1	0	0	1	2.00
3	Talent/ability	0	1	0	0	1	2.00
4	Character/personal qualities	1	0	0	0	1	1.00
5	First generation	0	0	1	0	1	3.00
6	Alumni/ae relation	0	0	1	0	1	3.00
7	Geographical residence	0	0	1	0	1	3.00
8	State residency	0	0	1	0	1	3.00
9	Religious affiliation/commitment	0	0	0	0	0	0.00
10	Racial/ethnic status	0	0	1	0	1	3.00
11	Volunteer work	0	0	1	0	1	3.00
12	Work experience	0	0	1	0	1	3.00
13	Level of applicant's interest	0	1	0	0	1	2.00

#### 88. AD 10. Applications, Viewbooks, and Videos a. Does your admission office accept Electronic applications?

#		Bar		
1	Yes		1	100%
2	No		0	0%
	Total		1	

#### 89. b. Which of the following is available to prospective students through your admission office?

#	Question				Mean
1	Admission video	1	0	1	1.00
2	Electronic viewbook	1	0	1	1.00

#### **90.** AD11. Transfer Admission a. Indicate terms for which transfers may enroll [CDS D3].

	Answer	Bar		
1	Fall		1	100%
2	Winter		0	0%
3	Spring		1	100%
4	Summer		0	0%

#### 91. Number

Default - b. Minimum number of credits or courses that transfers must complete at your institution to earn a bachelor's degree [CDS D16]:

Default - c. Minimum number of credits or courses that transfers must complete at your institution to earn an associate degree {CDS D15]:

92. Unit													
# Question	credit hour	semester hour	unit	course	quarter hour	credit	contact hour	degree program	hour	term	year	Total Responses	Mean
b. Minimum number of credits or courses that transfers must complete at your institution to earn a bachelor's degree [CDS D16]:	0	0	1	0	0	0	0	0	0	0	0	1	3.00
2 c. Minimum number of credits or courses that transfers must complete at your institution to earn an associate degree (CDS D15):	0	0	1	0	0	0	0	0	0	0	0	1	3.00

93. AD12. Tra	nsfer of credit/advanced standing policies a.	Does your institution generall	y accept credits in transfer from other accredited instit	utions?
#	Answer	Bar	Response	
1	Yes		1	100%
4	No		0	0%
	Total		1	

94. b. Does ye	our institution accept ACE recommendations	for credit?		
#	Answer	Bar	Response	%
1	Yes		0	0%
2	No		1	100%
	Total		1	

. с. D	oes your institution accept:			
#	Answer	Bar	Response	%
1	CLEP subject		0	0%
2	DANTES/DSST		0	0%
3	UExcel/Excelsior College Exams		0	0%
4	CLEP general		0	0%
5	Life Long Learning		0	0%

96.	
d. Please indicate the age limit (in years) for completed credits/courses to be transferred to your institution:	Check here if no age limit exists for completed credits/courses to be transferred to your institution.
	X

97.		
	Default - Total number of instructional faculty	
Full-Time	Part-Time Part-Time	
166	47	213
	Default - Total number who are women	
Full-Time		
71	25	96
	Default - Total number who are men	
Full-Time		
95	22	117
	Default - Total number with doctorate or other terminal degree	
Full-Time		Total
165	33	198

98.	
Default - Fall 2016 Student to F	Faculty ratio:
Students	
9	d .
Default - Based on	
Students	
1694	181

99. AC2. Special Programs a. If your institution offers off-campus study (formal arrangement with one or more domestic institutions under which your students may take courses at the other institution(s) for credit), give the name of the consortium, exchange program, or institution(s) involved. Give specific branch locations of institutions where appropriate.

Text Response

	Question					
	Academic remediation	0	1	0	1	2.00
	Accelerated degree program	1	0	0	1	1.00
	Advanced placement credit	1	0	0	1	1.00
	Cooperative (work-study) program	0	1	0	1	2.00
	Distance learning	0	1	0	1	2.00
	Double-major	1	0	0	1	1.00
	English as a Second Language	0	1	0	1	2.00
1	Freshman Honors College	0	1	0	1	2.00
	Honors program	1	0	0	1	1.00
	Independent study	1	0	0	1	1.00
	Internship program	1	0	0	1	1.00
	Learning disabilities services	1	0	0	1	1.00
	Off-campus study	1	0	0	1	1.00
;	Study Abroad	1	0	0	1	1.00
	Student-designed majors	1	0	0	1	1.00
3	Summer session for credit	0	1	0	1	2.00

101. c. Does your institution offer an Orientation Program before the start of fall classes to prepare new students for college life?					
#	Answer	Bar	Response	%	
1	Yes		1	100%	
2	No		0	0%	
	Total		1		

102	102. d. Check the appropriate box(es) to indicate what ROTC programs, if any, are available to your students. [CDS F3]							
#	Question	Branch at your institution	Available at a cooperating host institution	n/a	Total Responses	Mean		
1	Army ROTC	0	0	0	0	0.00		
2	Navy ROTC	0	0	0	0	0.00		
3	Air Force ROTC	0	0	0	0	0.00		

	Answer	Bar		%
1	None		1	100%
2	Some		0	0%
3	All		0	0%
	Total		1	

104. AC3.	Programs for Nontraditional Students a. Par	lime Degree Study:Does your: degree by attending class و	institution offer part-time undergraduate degree progra exclusively part-time)?	ams (i.e., can a student earn
	Answer	Day	Response	0/
#		Dar	Response	76
1	Yes		0	0%
2	No		1	100%
	Total		1	

5. Cours	es are offered for part-time students during:			
	Answer	Bar		%
1	Daytime		0	0%
2	Evenings		0	0%
3	Weekends		0	0%
1	Summer		0	0%

		progra	m?	
#	Answer	Bar	Response	%
1	Yes		0	0%
2	No		1	100%
	Total		1	

# 107. c. External Degree Program [CDS E1]Does your institution offer a program of study in which students earn credits towards a degree through independent study, college courses, proficiency examinations, and personal experience? External degree programs require minimal or no classroom attendance.

#			
1	Yes	0	0%
2	No	1	100%
	Total	1	

#### 108. AC4. Graduation Requirements

Question	Yes		n/a	Total Responses	Mean
a. Does your institution have a core curriculum or university-wide distribution requirements that must be satisfied in order to graduate?	1	0	0	1	1.00
b. Is there a foreign language requirement for all students?	1	0	0	1	1.00
c. Is there a math/science requirement for all students?	1	0	0	1	1.00
d. Is there a computer requirement for all students?	0	1	0	1	2.00
e. Is an internship required for all students?	0	1	0	1	2.00
1. If no, is an internship required for some majors only?	0	1	0	1	2.00
f. Is a senior project required for all students?	1	0	0	1	1.00
1. If no, is a senior project required for some majors only?	0	0	0	0	0.00
2. Is a senior project required for Honors Program students?	1	0	0	1	1.00
g. For insitutions offering graduate work: May undergraduates take graduate courses for credit on your campus?	0	0	0	0	0.00
	b. Is there a foreign language requirement for all students? c. Is there a math/science requirement for all students? d. Is there a computer requirement for all students? e. Is an internship required for all students?  1. If no, is an internship required for some majors only? f. Is a senior project required for some majors only?  1. If no, is a senior project required for some majors only?	a. Does your institution have a core curriculum or university-wide distribution requirements that must be satisfied in order to graduate?  b. Is there a foreign language requirement for all students?  c. Is there a math/science requirement for all students?  d. Is there a computer requirement for all students?  e. Is an internship required for all students?  1. If no, is an internship required for some majors only?  f. Is a senior project required for some majors only?  1. If no, is a senior project required for some majors only?  2. Is a senior project required for Honors Program students?  1. If no, is a senior project required for Honors Program students?	a. Does your institution have a core curriculum or university-wide distribution requirements that must be satisfied in order to graduate?  b. Is there a foreign language requirement for all students?  c. Is there a math/science requirement for all students?  d. Is there a computer requirement for all students?  e. Is an internship required for all students?  1. If no, is an internship required for some majors only?  f. Is a senior project required for some majors only?  1. If no, is a senior project required for some majors only?  2. Is a senior project required for Honors Program students?  3. If no, is a senior project required for Honors Program students?  4. If no is a senior project required for Honors Program students?  5. If no is a senior project required for Honors Program students?	a. Does your institution have a core curricultum or university-wide distribution requirements that must be satisfied in order to graduate?  b. Is there a foreign language requirement for all students?  c. Is there a math/science requirement for all students?  d. Is there a computer requirement for all students?  e. Is an internship required for all students?  1 0 0  1 1 0  1 1 0  1 0  1 0  1	a. Does your institution have a core curricultum or university-wide distribution requirements that must be satisfied in order to graduate?       1       0       0       1         b. Is there a foreign language requirement for all students?       1       0       0       1         c. Is there a math/science requirement for all students?       1       0       0       1         d. Is there a computer requirement for all students?       0       1       0       1         e. Is an internship required for all students?       0       1       0       1         1. If no, is an internship required for some majors only?       0       1       0       1         f. Is a senior project required for some majors only?       0       0       0       0         1. If no, is a senior project required for some majors only?       0       0       0       0         2. Is a senior project required for Honors Program students?       0       0       0       0       0

#### 109. h. What is the minimum number of units (courses, credits, etc.) required to graduate with an associate degree?

ext Resnons

#### 110. i. What is the minimum number of units (courses, credits, etc.) required to graduate with a bachelor's degree?

yt Pasnonsa

16 units

#### 111. j. Does your institution have a final year or final semester residency requirement?

#	Answer	Bar		
1	Yes		1	100%
2	No		0	0%
	Total		1	

# 112. k. 3-2 Degree ProgramDoes your institution offer a formal arrangement for three years of liberal arts study followed by two years in a professional program, resulting in two bachelor's degrees or a bachelor's and a master's degree?

#	Answer	Bar	Response	%
1	Yes		1	100%
2	No		0	0%
	Total		1	

#### 113.

	Question		
1	Business Administration	0	0
2	Engineering	1	1
3	Forestry	0	0
4	Nursing	0	0
5	Social Work	0	0
6	Other (specify)	0	0

114.
Default - Business Administration
Institution(s) where program is completed if not your own (cite branch locations where approprate).
-
Default - Engineering
Institution(s) where program is completed if not your own (cite branch locations where appropriate).
Washington University in St. Louis, Case Western Reserve University, Rensselaer Polytechnic Institute
Default - Forestry
Institution(s) where program is completed if not your own (cite branch locations where appropriate).
-
Default - Nursing
Institution(s) where program is completed if not your own (cite branch locations where appropriate).
-
Default - Social Work
Institution(s) where program is completed if not your own (cite branch locations where approprate).
-
Default - Other (specify)
Institution(s) where program is completed if not your own (cite branch locations where approprate).
environmental science with Duke University, education with The Bank Street College of Education

#	luate charges are NOT provided in U.S. dollars, specify the applicable currency:			
	Answer	Par	Response	%
1	Answer Albanian leks	Bar	Response 0	0%
2	Algerian dinars		0	0%
3	Argentinian pesos		0	0%
4 5	Arubian guilders Australian dollars		0	0%
6	Australian collars  Austrian schillings		0	0%
7	Bahraini dinars		0	0%
8	Bangladeshi takas		0	0%
9	Belgian francs		0	0%
10 11	Bermuda dollars Botswana pulas		0	0%
12	Brazilian reals		0	0%
13	British pounds		0	0%
14	Bulgarian leva		0	0%
15 16	Burundi francs Canadian dollars		0	0%
17	Cape Verde escudos		0	0%
18	CFA Franc BEAC		0	0%
19	Chilean pesos		0	0%
20	Chinese yuans		0	0%
21 22	Colombian pesos  Costa Rican colons		0	0%
23	Croatian kunas		0	0%
24	Cyprus pounds		0	0%
25	Czech korun		0	0%
26	Danish kroner		0	0%
27 28	Dominican Peso Dutch guilders		0	0%
29	ECU ECU		0	0%
30	Ecuador sucres		0	0%
31	Egyptian pounds		0	0%
32	Estonian kroner		0	0%
33 34	euros Fiji dollars		0	0%
34	Fiji dollars Finnish markkaa		0	0%
36	French francs		0	0%
37	Gambian dalasi		0	0%
38	German marks		0	0%
39 40	Ghanaian cedi gold (oz.)		0	0%
41	Greek drachmas		0	0%
42	Guatemalan guetzales		0	0%
43	Hong Kong dollars		0	0%
44	Hungarian forints		0	0%
45	loeland kronur		0	0%
46 47	Indian rupees Indonesian rupiah		0	0%
48	Iranian rials		0	0%
49	kish punt		0	0%
50	Israeli New shekels		0	0%
51	Italian Iiras		0	0%
52 53	Jamaican dollars Japanese yen		0	0%
54	Jordanian dinars		0	0%
55	Kazakhstan tenge		0	0%
56	Kenyan shillings		0	0%
57	Korean won		0	0%
58	Kuwait dinars		0	0%
59 60	Letvian lats Lebanese pounds		0	0%
61	Lesotho lotis		0	0%
62	Lithuanian litas		0	0%
63	Malawi kwachas		0	0%
64	Malaysian ringgits		0	0%
65 66	Mattese Iras Mauritania ougulyas		0	0%
67	Mauritius rupees		0	0%
68	Mexican pesos		0	0%
69	Moroccan dirhams		0	0%
70	Mozambique metical		0	0%
71 72	Namiblan dollars New Zealand dollars		0	0%
72 73	New Zealand dollars Nigerian naira		0	0%
74	Norwegian kroners		0	0%
75	Omani rials		0	0%
76	Pakistani rupees		0	0%
77 78	palladium Paraguay guarani		0	0%
79	Peruvian Nuevo soles		0	0%
80	Philippine pesos		0	0%
81	platinum		0	0%
82	Polish zlotys		0	0%
83 84	Portuguese escudos  Qatari rials		0	0%
84 85	Qatari rials  Romanian lei		0	0%
86	Russian roubles		0	0%
87	Saudi riyal		0	0%
88	Seychelles rupees		0	0%
89	silver (oz.)		0	0%
00	Singapore dollars Slovak korun		0	0%
90 91			0	0%
90 91 92	Slovenian tolar			
91 92 93	Solomon Islands dollars		0	0%
91 92 93 94	Solomon Islands dollars South African rand		0	0%
91 92 93 94 95	Solomon Islands dollars South African rand Spanish pesetas		0	0%
91 92 93 94 95	Solomon Islands dollars South African rand Spanish pesetas Sri Lanka rupees		0 0 0	0% 0% 0%
91 92 93 94 95 96 97	Solomon Islands dollars South African rand Spanish pesetas Sri Lanka rupees Swaziland Illangeni		0 0 0	0% 0% 0%
91 92 93 94 95	Solomon Islands dollars South African rand Spanish pesetas Sri Lanka rupees		0 0 0	0% 0% 0%
91 92 93 94 95 96 97 98 99	Solomon Islands dollars South African rand Spanish pesetas Sir Lanka rupees Swaziland Illangeri Swedink kronar Swedink kronar Sysian pounds		0 0 0 0 0	0% 0% 0% 0% 0% 0%
91 92 93 94 95 96 97 98 99 100	Solomon Islands dollars South African rand Spanish pessias Sri Lanka rupees Swaziland Iliangeni Swedish Kronar Swiss Kanca Systan pounds Tahwan dollars		0 0 0 0 0 0	0% 0% 0% 0% 0% 0%
91 92 93 94 95 96 97 98 99 100 101	Solomon Islands dollars Solom African rand Spanish pesestas Sri Lanka rupees Swazaland Iliangeni Swadish kronar Swies francs Syrian pounds Taiwan dollars Taiwan dollars		0 0 0 0 0 0 0	0% 0% 0% 0% 0% 0% 0% 0%
91 92 93 94 95 96 97 98 99 100 101 102	Solomon Islands dollars South African rand Spanish pesetas Sir Lanka rupees Swaziand Iliangeni Swedish kronar Swedish kronar Swiss fancs Systan pounds Tarkan dollars Tarkan dollars Turkish linas		0 0 0 0 0 0 0	0% 0% 0% 0% 0% 0% 0% 0% 0%
91 92 93 94 95 96 97 98 99 100 101	Solomon Islands dollars South African rand Spanish peselas Sri Lanka rupees Swaziland Illangerei Swaziland Illangerei Swadiuh kroar Swiss Kanca Syitan pounds Tahwan dollars Taha baihba Undrich Ilras Uplanda shillings		0 0 0 0 0 0 0	0% 0% 0% 0% 0% 0% 0% 0%
91 92 93 94 95 96 97 98 99 100 101 102 103 104 105 106	Solomon Islands dollars South African rand Spanish pesetas Sir Lanka rupees Swaziand Iliangeni Swedish kronar Swedish kronar Swiss fancs Systan pounds Tarkan dollars Tarkan dollars Turkish linas		0 0 0 0 0 0 0 0	0% 0% 0% 0% 0% 0% 0% 0% 0% 0% 0% 0% 0% 0
91 92 93 94 95 96 97 98 99 100 101 102 103 104 105	Solomon Islands dollars Solom African rand Spanish pesestas Sri Lanka rupees Swazalian Iliangeri Swedish Kronar Sweidsh Kronar Swiss francs Syrian pounds Talwan dollars Thai bahts Turkish Iliras Ugande shillings Ukraine karbovanets		0 0 0 0 0 0 0 0	0% 0% 0% 0% 0% 0% 0% 0% 0% 0% 0% 0% 0%

1	16.	Please	provide	the URL	for you	r institu	ıtion's r	net pric	e calcu	ılator [(	CDS G	0]			
-	15.														
	xt Resp		/admissions	-aid/financial-	aid/cost-bree	akdown-by-o	semester/ka	envon-net	nrice-calcul	lator/					
пцр	.// VV VV VV	.kerryorr.edu/	aumssions	-aiu/iiiiaiiciai-	aiu/cosi-biea	ikuowii-by-s	semester/ke	enyon-net-	price-calcul	iatoi/					
	4-														
1	17.	2017-18	3 Typica	l Numbe	r										
		Default - Sn	ecify the ty	nical number	of units (i.e.	credits co	ourses) tak	ken hy a fu	II-time und	eraraduat	e student	in a F	IIII a	ıcademic year:	
		Delaak Op	cony the ty	picar riamber	or arms (no.	, or cares, co	ourses, tar	Ken by a ra	ii tiiiic aria	or gradaat	o Stadent	mar		iodaciiio year.	
-															
1	18.	2016-17	' Typica	l Number	r										
			,,,,,,,,,,,,,,,,,,,,,,,,,,,,,,,,,,,,,,,												
		Default - Sp	ecify the ty	pical number	of units (i.e.	, credits, co	ourses) tak	ken by a fu	II-time und	ergraduat	e student	in a F	ULL a	cademic year:	
	pical N	umber													
8															
_															
1	19.	2017-18	Per												
											_				
	Ques	tion										С	Е	Total Responses	Mean
1	Specif	y the typical	number of u	nits (i.e., cred	its, courses)	taken by a fu	full-time und	dergraduat	e student ir	n a FULL a	cademic	0	0	0	0.00
	,														
	20	00404													
1	<b>∠</b> U.	2016-17	Per												
i		Default - Sp	ecify the ty	pical number	of units (i.e.	, credits, co	ourses) tak	ken by a fu	II-time und	ergraduat	e student	in a F	ULL a	ıcademic year:	
С															
cou	rse														
1	21.														
						Default	t - Tuition fo	or all stude	ents						
20°	17-18														
-															

122.
Default - Tuition for all students
2016-17
49220
123.
Default - In-District Tuition
2017-18
-
Default - In-State
2017-18
Default - Out-of-State
2017-18
Default - International Students (non-resident aliens)
2017-18
-
124.
Default - In-District Tuition
2016-17
- Default - In-State
2016-17
-
Default - Out-of-State
2016-17
-
Default - International Students (non-resident aliens)
2016-17
-
125 2047 40
125. 2017-18
Text Response

126.	
De	efault - Full-Time (full academic year)
2017-18	
-	
127.	
De	efault - Full-Time (full academic year)
2016-17	
1980	
128.	
	Default - Room and Board
2017-18	
-	
	Default - Room Only
2017-18	
-	
129.	
	Default - Room and Board
2016-17	
12130	
	Default - Room Only
2016-17	
5340	

130. 2017-1	8									
Default - Books and Supplies										
Residents	Commuters living at home	Commuters Not Living at Home								
-	-	-								
		Default - Room Only								
Residents	Commuters living at home	Commuters Not Living at Home								
-	-	-								
		Default - Board Only								
Residents	Commuters living at home	Commuters Not Living at Home								
-	-	-								
	De	fault - Transportation								
Residents	Commuters living at home	Commuters Not Living at Home								
-	-	-								
		Default - Other								
Residents	Commuters living at home	Commuters Not Living at Home								
-	-	-								

131. 2016-	-17										
Default - Books and Supplies											
Residents	Commuters Living at Home	Commuters Not Living at Home									
1900											
	D	efault - Room Only									
Residents	Commuters Living at Home	Commuters Not Living at Home									
-	-	-									
	D	efault - Board Only									
Residents	Commuters Living at Home	Commuters Not Living at Home									
-	-	-									
	Def	ault - Transportation									
Residents	Commuters Living at Home	Commuters Not Living at Home									
900											
		Default - Other									
Residents	Commuters Living at Home	Commuters Not Living at Home									
470											

# 132.

Default - If your institution charges an additional one-time required fee above and beyond the tuition, fees, and estimated expenses listed above, specify the amount:

2017-18

Default - If you	r institution chai	rges an additional	one-tim	ne require	d fee above an	d beyond	the tuition, fee	s, and estimated ex	cpenses	listed a	bove, s	pecify the amount:	
2016-17													
-													
134.													
	Default - If yo	ur institution char	ges a c	ompreher	nsive fee (cove	ring tuitio	n, fees, room a	ınd board) please s	pecify t	he fee [C	CDS G1	:	
2017-18													
-													
135.													
	Default - If yo	our institution char	ges a c	ompreher	nsive fee (cove	ring tuitio	n, fees, room a	ınd board) please s	pecify t	he fee [C	CDS G1	:	
2016-17													
-													
<b>136.</b> 2017-18	Part-Time	Tuition											
			-		Default - Tuiti	on for all s	students:				-		
_													
137. 2016-17													
					Default - Tuiti	on for all s	students:						
Part-Time Tuition					Dolaule Falls	on for all c	radonio.		Р				
-													
<b>138</b> . 2017-18	Per												
	o no dit	o o manda u			au io uto u		o o miso o t	domes				Total	
# Question	credit hour	semester hour	unit	course	quarter hour	credit	contact hour	degree program	hour	term	year	Responses	Mean
1 Tuition for all students:	0	0	0	0	0	0	0	0	0	0	0	0	0.00
<u> </u>													

133.

139. 2017-18Part-Time Tuition
Default - In-District Tuition
-
Default - In-State
-
Default - Out-of-State
-
140. 2016-17

140. 2016-17		
	Default - In-District Tuition	
Part-Time Tuition		Per
-		-
	Default - In-State	
Part-Time Tuition		Per
-		-
	Default - Out-of-State	
Part-Time Tuition		Per
-		-

#### **141.** 2017-18 Per In-District Tuition 0.00 0.00 In-State 3 Out-of-State 0.00

142. 2017-18Part-Time Fee	
Default - Per-Credit Fees	
Default - Per-Term Fees	

143. 2016-17	
Default - Per-Credit Fees	
Part-Time Fee	Per
-	-
Default - Per-Term Fees	
Part-Time Fee	Per
-	-

# 144. 2017-18Per

#	Question	credit hour	semester hour	unit	course	quarter hour	credit	contact hour	degree program	hour	term	year	Total Responses	Mean
1	Per-Credit Fees	0	0	0	0	0	0	0	0	0	0	0	0	0.00
2	Per-Term Fees	0	0	0	0	0	0	0	0	0	0	0	0	0.00

145.	
	Default - Full Time Tuition
2017-18	
	Default - Mandatory Fees
2017-18	
-	

# Default - Full Time Tuition 2016-17 Default - Mandatory Fees 2016-17 Default - Mandatory Fees

147.	
	Default -
2017-18	
-	

148.	148.								
				Default -					
2016-17				Donaun					
-									
140	) FV4 -	THITION AND FEED WARY ACCORDING TO	No de 4b			·	6. II 4' 4'4'	4 4: 4 14:-	
148	<b>у.</b> ЕХ4. а.	TUITION AND FEES VARY ACCORDING TO: O	neck the appi	ropriate boxes below and board:	w to indicate reasons	tor variance i	n full-time tuition, par	t-time tuitio	on, and room
	Question			Full-Time	Part-Time	Both	Total Response		Mean
1	Academic Pro	gram		Pull-Time 0	Part-Time 0	0	o lotal Response	S	0.00
2	Campus/Loca	tion		0	0	0	0		0.00
3	Class Time (d	ay, evening, etc.)		0	0	0	0		0.00
5		(100, 200, etc.)		0	0	0	0		0.00
6		(Associate's, Bachelor's)		0	0	0	0		0.00
7	Reciprocity A	greements		0	0	1	1		3.00
8	Student Leve	(freshman, sophomore, etc.)		0	0	0	0		0.00
450									
150.	b. ROOM	I AND BOARD CHARGES VARY ACCORDING 1	10:						
#	Answer				Bar		Res	oonse	%
1	Board Plan S	elected (i.e., 12-meal plan, 19-meal plan, etc.)						0	0%
2	Campus/Loc							0	0%
3		different costs for men's/women's housing) lity Selected (i.e., dorm, apartment, etc.)						1	0% 100%
5		I (freshman, sophomore, etc.)						1	100%
15	51. FX5 I	o you have a Guaranteed Tuition Plan whereb	v all entering s	students within eac	n class will nay the sa	me tuition th	roughout their entire t	erm of enro	ollment (i e
	71. EX3. E	you have a Guaranteed Fundon Fian whereb		m entrance to grad		ine taition tin	oughout their chine t	ciiii oi ciiic	minerit (i.e.,
	#		Bar		Res	ponse		%	
	1 2	Yes No				0		0% 100%	,
		Total				1		100%	0
4.6	50 EVC 1	7. W		I I - ! Al	-4 4 · · · · · · · · · · · · · · · · · ·				
15	02. EX6. I	Do you have a Tuition Prepayment Plan wherek payi			it tuition rate for the e her than year by year?		enrollment (from entr	ance to gra	duation) by
	#	Answer	Bar		Res	ponse		%	
	1	Yes				0		0%	
	2	No Total				1		100%	6
		Iotal				1			
450			. "						
153.	. EX7. Ch	eck each of the following alternative payment p	lans offered to	o undergraduate stu	idents by your institu	tion:			
	# Ar	swer		Bar		Res	ponse		%
		allments					1		100%
:	2 De	erred Payments					0		0%
154.	EX8. Ch	eck each of the following student groups for w	hom your insti	itution provides full	or partial waiver of ur	ndergraduate	tuition:		
#	Answer				Bar		Response		%
1	Minority						0		0%
3	Adult Stu Senior C						0		0%
4		es or Children of Employees					1		100%
5	Children						0		0%
155	FS1. Lib	raries							
a. Main I	ibrary name:		b. Number of other	r libraries on campus:					
Olin Libra			1						

156.				
Default - c. Number of books:				
Physical	Digital/Electronic			
495501	42965			
Default - d. Number of databases:				
Physical	Digital/Electronic			
332				
Default - e., Number of serial titles				
Physical	Digital/Electronic			
1670	43534			

# 157. f. Number of weekly public service hours:

**Text Response** 

131

# 158. g. Does the library have study areas open 24 hours a day, either 5 or 7 days a week?

	Answer	Bar	Response	
1	Yes		0	0%
2	No		1	100%
	Total		1	

# 159. h. Does the library allow students to reserve study rooms?

#	Answer	Bar	Response	
1	Yes		1	100%
2	No		0	0%
	Total		1	

# 160. FS2: Computer Facilities

b. How many ports are available on campus for general student use?	a. How many computers/terminals are available on campus for general student use?
	715

## **161.** c. Which of the following are accessible to students?

#	Answer	Bar	Response	%
1	Campus intranet		1	100%
2	Computer help desk		1	100%
3	Free student e-mail accounts		1	100%
4	Online (class) grades		1	100%
5	Online (class) registration		1	100%
6	Online (class) schedules		1	100%
7	Otherspecify:		1	100%

Other--specify:

commercial databases

#### 162.

#	Question	Yes	No	Total Responses	Mean
1	d. Is your institution equipped with a campuswide network?	1	0	1	1.00

### 163.

#	Question	Yes	No	Total Responses	Mean
1	Can this network be accessed from student residence rooms?	1	0	1	1.00
2	2. Can it be accessed from off campus (e.g., through a modem or telnet)?	1	0	1	1.00

### 164. e. Percentage of college-owned or -operated housing units that are wired for high speed Internet access:

ext Response

99

### 165. f. Is your institution equipped with a wireless campus network?

	Answer	Bar	Response	
1	Yes		1	100%
2	No		0	0%
	Total		1	

### **166.** 1. Wireless service is available:

	Answer	Bar	Response	
1	Throughout the entire campus		1	100%

n

	Answer	Bar	Response	%
1	Classrooms		0	0%
2	Computer centers		0	0%
3	Computer labs		0	0%
4	Dorm rooms		0	0%
5	Learning centers		0	0%
6	Libraries		0	0%
7	Student centers		0	0%

## 168. g. Is there at least one staffed computer lab on campus available to undergraduate students?

#	Answer	Bar	Response	%
1	Yes		1	100%
2	No		0	0%
	Total		1	

## 169. 1. Is at least one staffed computer lab open 24 hours a day while school is in session?

	Answer	Bar	Response	%
1	Yes		0	0%
2	No		1	100%
	Total		1	

## 170. 2. How many days a week is it open while school is in session?

ext Response

7

## 171. 3. Does the staff provide training or assistance to undergraduates in the use of:

#	Answer	Bar	Response	
1	Computers		3	300%

#	Answer	Bar	Response	%			
1	Yes		0	0%			
2	No		1	100%			
	Total		1				
3. 1. Is a computer purchase or lease plan available through your institution?							

174.				
#	Answer	Bar	Response	%
1	i. Check here if laptop computers are provided for all enrolled undergraduate students:		0	0%

100%

No

Total

175. FS3. Career Center a. Indicate the number of full-time and part-time staff in your career center:				
Full-Time Staff	Part-Time Staff			
6	1			

					Mean
1	Individual career counseling/planning:	1	0	1	1.00
2	2. Group career counseling/planning:	1	0	1	1.00
3	3. Individual job placement:	1	0	1	1.00
4	4. Employer recruitment on campus:	1	0	1	1.00

Answer	Bar	Response	%
Career/interest testing		1	100%
Career library		1	100%
Job bank		1	100%
Job fairs		1	100%
Job interviews		1	100%
Resume preparation		1	100%
Resume referral		1	100%
Interview workshops		1	100%
Other		1	100%

178.		
	e. Give the total number of organizations that recruited on your campus during the last academic year (include companies, corporations, government agencies, and nonprofit organizations).	g. What was the average base annual starting salary of the students who were employed within 6 months of graduation?
65	27	

179. h. D	179. h. Does the career center offer a program whereby undergraduates can contact alumni for networking and mentoring purposes to facilitate job searches and career development?						
#	Answer	Bar	Response	%			
1	Yes		1	100%			
2	No		0	0%			
	Total		1				

#	Answer	Bar	Response	%			
1	Yes		1	100%			
2	No		0	0%			
	Total		1				

# # Answer Bar Response % 1 Campus-owned 1 100%

182.			
c. How many students is your undergraduate college housing designed designed to accommodate?	d. How many of your undergraduates are living in college housing during the current academic year?		g. Provide the percentage of undergraduate students who live in college-owned, -operated, or -affiliated housing [CDS F1]:
1780	1688	99	99.9

183.	183. h. Check the phrase that best describes your institution's policy toward freshman applicants for college housing:					
	Answer Bar	Response				
1	No special consideration for freshman applicants.	0	0%			
2	Freshman applicants given priority for college housing.	0	0%			
3	Freshman applicants guaranteed college housing.	1	100%			
	Total	1				

184. i. Are students ever required to live on campus?							
#	Answer	Bar	Response	%			
1	Yes		1	100%			
2	No		0	0%			
	Total		1				
	1-7-10		·				

	Answer		
1	freshman year only	0	0%
2	through sophomore year	0	0%
3	through junior year	0	0%
4	through senior year	1	100%
	Total	1	

	Answer	Bar	Response	%
I	Coed housing		1	100%
	Women-only housing		1	100%
	Men-only housing		0	0%
	Special housing for students with disabilities		1	100%
;	Cooperative housing		0	0%

187. k. Are first-year (freshman) students permitted to register or park a car on campus?						
# Answer Bar Response %						
1	Yes	Dai	1	100%		
2	No		0	0%		
	Total		1			

188. CL2. Student Activities								
#	Question	Yes	No	Total Responses	Mean			
1	a. Student-run campus newspaper	1	0	1	1.00			
2	b. Drama/theater group	1	0	1	1.00			
3	c. Student-run radio station	1	0	1	1.00			
4	d. Student-run television station	0	1	1	2.00			
5	e. Marching band	0	1	1	2.00			
6	f. Choral groups	1	0	1	1.00			

189. g. Student Services. Does your institution provide any of the following?								
#	Question	Yes	No	Total Responses	Mean			
1	legal services (not pre-law advising)	0	1	1	2.00			
2	a health clinic	1	0	1	1.00			
3	personal/psychological counseling	1	0	1	1.00			
4	a women's center	1	0	1	1.00			
5	a veterans affairs office	0	1	1	2.00			

Question	Yes	No		Total Responses	Mean
national (Greek letter) fraternities	1	0	0	1	1.00
national (Greek letter) sororities	1	0	0	1	1.00
local fraternities	1	0	0	1	1.00
local sororities	1	0	0	1	1.00
Other (specify)	1	0	0	1	1.00
(specify)					

191. I. Roughly what percentages of eligible undergraduate men and	l women are members of these social organizations during the current academic year?
Men	
30	33

192. j. How many student organizations and groups open to all (e.g., community service organizations, drama club, Amnesty International) does your institution have?
164
Text Response 164

193. List the five with the largest participation.								
1.	2.	3.	4.	5.				
student advisory groups	student radio station	musical groups	intramural sports and clubs	outdoors club				

194. k. Name up to three campuswide annual events that the ma	jority of students on campus participate in or attend.	
1.	2.	
Summer Send-off	Activities Fair	Founder's Day

	Answer Bar	Response	%
1	24-hour emergency telephone/alarm devices	1	100%
2	24-hour patrols by trained security personnel	1	100%
4	Electronically-operated dormitory entrances (e.g., access only with key, security card)	1	100%
5	Student patrols	1	100%
6	Late night transport/escort service	1	100%
7	Other	1	100%

190	6. National Coll	egiate Athletic Association	on (NCAA): Select the ove	rall NCAA division in the	drop-down box and specify by sport below.		
#	Question	NCAA Division 1	NCAA Division 2	NCAA Division 3	NCAA corresponding institution	Total Responses	Mean
1		0	0	1	0	1	3.00
		Ü	Ü	'	· ·	1	

# Question National Association of Intercollegiate Athletics (NAIA) National Christian College Athletic Association (NJCAA) United States Collegiate Athletic Association (USCAA) Canadian Interuniversity (CIS)	
	Total Responses
	0

# 198. Intramural Men

	Question	Х	С	Total Responses	Mean
1	Archery	0	1	1	2.00
2	Badminton	0	0	0	0.00
3	Rowing	0	0	0	0.00
4	Baseball	0	0	0	0.00
5	Basketball	1	0	1	1.00
6	Bowling	0	0	0	0.00
7	Cheerleading	0	0	0	0.00
8	Crew	0	0	0	0.00
9	Cross-country running	0	0	0	0.00
10	Equestrian Sports	0	0	0	0.00
11	Fencing	0	1	1	2.00
12	Field Hockey	0	0	0	0.00
13	Football	0	0	0	0.00
14	Golf	0	0	0	0.00
15	Gymnastics	0	0	0	0.00
16	Ice Hockey	0	0	0	0.00
17	Lacrosse	0	0	0	0.00
18	Racquetball	1	0	1	1.00
19	Riflery	0	0	0	0.00
20	Rock climbing	0	0	0	0.00
21	Rugby	0	0	0	0.00
22	Sailing	0	0	0	0.00
23	Sand volleyball	0	0	0	0.00
24	Cross-country skiing	0	0	0	0.00
25	Skiing	0	0	0	0.00
26	Soccer	0	1	1	2.00
27	Softball	0	0	0	0.00
28	Squash	0	0	0	0.00
29	Swimming/diving	0	0	0	0.00
30	Table tennis	0	0	0	0.00
31	Tennis	0	1	1	2.00
32	Track and field	0	0	0	0.00
33	Triathalon	0	0	0	0.00
34	Ultimate Frisbee	0	0	0	0.00
35	Volleyball	1	0	1	1.00
36	Water polo	0	0	0	0.00
37	Weight lifting	0	0	0	0.00
38	Wrestling	0	0	0	0.00

# 199. Intercollegiate Men

	Question	Х	С		2	3	A	В	Total Responses	Mean
1	Archery	0	0	0	0	0	0	0	0	0.00
2	Badminton	0	0	0	0	0	0	0	0	0.00
3	Rowing	0	0	0	0	0	0	0	0	0.00
4	Baseball	0	0	0	0	1	0	0	1	5.00
5	Basketball	0	0	0	0	1	0	0	1	5.00
6	Bowling	0	0	0	0	0	0	0	0	0.00
7	Cheerleading	0	0	0	0	0	0	0	0	0.00
8	Crew	0	0	0	0	0	0	0	0	0.00
9	Cross-country running	0	0	0	0	1	0	0	1	5.00
10	Equestrian Sports	0	1	0	0	0	0	0	1	2.00
11	Fencing	0	0	0	0	0	0	0	0	0.00
12	Field Hockey	0	0	0	0	0	0	0	0	0.00
13	Football	0	0	0	0	1	0	0	1	5.00
14	Golf	0	0	0	0	1	0	0	1	5.00
15	Gymnastics	0	0	0	0	0	0	0	0	0.00
16	Ice Hockey	0	0	0	0	0	0	0	0	0.00
17	Lacrosse	0	0	0	0	1	0	0	1	5.00
18	Racquetball	0	0	0	0	0	0	0	0	0.00
19	Riflery	0	0	0	0	0	0	0	0	0.00
20	Rock climbing	0	0	0	0	0	0	0	0	0.00
21	Rugby	0	1	0	0	0	0	0	1	2.00
22	Sailing	0	0	0	0	0	0	0	0	0.00
23	Sand volleyball	0	0	0	0	0	0	0	0	0.00
24	Cross-country skiing	0	0	0	0	0	0	0	0	0.00
25	Skiing	0	0	0	0	0	0	0	0	0.00
26	Soccer	0	0	0	0	1	0	0	1	5.00
27	Softball	0	0	0	0	0	0	0	0	0.00
28	Squash	0	1	0	0	0	0	0	1	2.00
29	Swimming/diving	0	0	0	0	1	0	0	1	5.00
30	Table tennis	0	0	0	0	0	0	0	0	0.00
31	Tennis	0	0	0	0	1	0	0	1	5.00
32	Track and field	0	0	0	0	1	0	0	1	5.00
33	Triathalon	0	0	0	0	0	0	0	0	0.00
34	Ultimate Frisbee	0	1	0	0	0	0	0	1	2.00
35	Volleyball	0	0	0	0	0	0	0	0	0.00
36	Water polo	0	0	0	0	0	0	0	0	0.00
37	Weight lifting	0	0	0	0	0	0	0	0	0.00
38	Wrestling	0	0	0	0	0	0	0	0	0.00

# 200. Scholarship Men

	Question	X	Total Responses	Mean
1	Archery	0	0	0.00
2	Badminton	0	0	0.00
3	Rowing	0	0	0.00
4	Baseball	0	0	0.00
5	Basketball	0	0	0.00
6	Bowling	0	0	0.00
7	Cheerleading	0	0	0.00
8	Crew	0	0	0.00
9	Cross-country running	0	0	0.00
10	Equestrian Sports	0	0	0.00
11	Fencing	0	0	0.00
12	Field Hockey	0	0	0.00
13	Football	0	0	0.00
14	Golf	0	0	0.00
15	Gymnastics	0	0	0.00
16	Ice Hockey	0	0	0.00
17	Lacrosse	0	0	0.00
18	Racquetball	0	0	0.00
19	Riflery	0	0	0.00
20	Rock climbing	0	0	0.00
21	Rugby	0	0	0.00
22	Sailing	0	0	0.00
23	Sand volleyball	0	0	0.00
24	Cross-country skiing	0	0	0.00
25	Skiing	0	0	0.00
26	Soccer	0	0	0.00
27	Softball	0	0	0.00
28	Squash	0	0	0.00
29	Swimming/diving	0	0	0.00
30	Table tennis	0	0	0.00
31	Tennis	0	0	0.00
32	Track and field	0	0	0.00
33	Triathalon	0	0	0.00
34	Ultimate Frisbee	0	0	0.00
35	Volleyball	0	0	0.00
36	Water polo	0	0	0.00
37	Weight lifting	0	0	0.00
38	Wrestling	0	0	0.00

# 201. Scholarship Women

	Question	X	Total Responses	Mean
1	Archery	0	0	0.00
2	Badminton	0	0	0.00
3	Rowing	0	0	0.00
4	Baseball	0	0	0.00
5	Basketball	0	0	0.00
6	Bowling	0	0	0.00
7	Cheerleading	0	0	0.00
8	Crew	0	0	0.00
9	Cross-country running	0	0	0.00
10	Equestrian Sports	0	0	0.00
11	Fencing	0	0	0.00
12	Field Hockey	0	0	0.00
13	Football	0	0	0.00
14	Golf	0	0	0.00
15	Gymnastics	0	0	0.00
16	Ice Hockey	0	0	0.00
17	Lacrosse	0	0	0.00
18	Racquetball	0	0	0.00
19	Riflery	0	0	0.00
20	Rock climbing	0	0	0.00
21	Rugby	0	0	0.00
22	Sailing	0	0	0.00
23	Sand volleyball	0	0	0.00
24	Cross-country skiing	0	0	0.00
25	Skiing	0	0	0.00
26	Soccer	0	0	0.00
27	Softball	0	0	0.00
28	Squash	0	0	0.00
29	Swimming/diving	0	0	0.00
30	Table tennis	0	0	0.00
31	Tennis	0	0	0.00
32	Track and field	0	0	0.00
33	Triathalon	0	0	0.00
34	Ultimate Frisbee	0	0	0.00
35	Volleyball	0	0	0.00
36	Water polo	0	0	0.00
37	Weight lifting	0	0	0.00
38	Wrestling	0	0	0.00

# 202. Intercollegiate Women

	Question	X	С		2	3	Total Responses	Mean
1	Archery	0	0	0	0	0	0	0.00
2	Badminton	0	0	0	0	0	0	0.00
3	Rowing	0	0	0	0	0	0	0.00
4	Baseball	0	0	0	0	0	0	0.00
5	Basketball	0	0	0	0	1	1	5.00
6	Bowling	0	0	0	0	0	0	0.00
7	Cheerleading	0	0	0	0	0	0	0.00
8	Crew	0	0	0	0	0	0	0.00
9	Cross-country running	0	0	0	0	1	1	5.00
10	Equestrian Sports	0	1	0	0	0	1	2.00
11	Fencing	0	0	0	0	0	0	0.00
12	Field Hockey	0	0	0	0	1	1	5.00
13	Football	0	0	0	0	0	0	0.00
14	Golf	0	0	0	0	0	0	0.00
15	Gymnastics	0	0	0	0	0	0	0.00
16	Ice Hockey	0	0	0	0	0	0	0.00
17	Lacrosse	0	0	0	0	1	1	5.00
18	Racquetball	0	0	0	0	0	0	0.00
19	Riflery	0	0	0	0	0	0	0.00
20	Rock climbing	0	0	0	0	0	0	0.00
21	Rugby	0	1	0	0	0	1	2.00
22	Sailing	0	0	0	0	0	0	0.00
23	Sand volleyball	0	0	0	0	0	0	0.00
24	Cross-country skiing	0	0	0	0	0	0	0.00
25	Skiing	0	0	0	0	0	0	0.00
26	Soccer	0	0	0	0	1	1	5.00
27	Softball	0	0	0	0	1	1	5.00
28	Squash	0	1	0	0	0	1	2.00
29	Swimming/diving	0	0	0	0	1	1	5.00
30	Table tennis	0	0	0	0	0	0	0.00
31	Tennis	0	0	0	0	1	1	5.00
32	Track and field	0	0	0	0	1	1	5.00
33	Triathalon	0	0	0	0	0	0	0.00
34	Ultimate Frisbee	0	1	0	0	0	1	2.00
35	Volleyball	0	0	0	0	1	1	5.00
36	Water polo	0	0	0	0	0	0	0.00
37	Weight lifting	0	0	0	0	0	0	0.00
38	Wrestling	0	0	0	0	0	0	0.00

03. Int	ramural Women				
#	Question	х	С	Total Responses	Mean
1	Archery	0	1	1	2.00
2	Badminton	0	0	0	0.00
3	Rowing	0	0	0	0.00
4	Baseball	0	0	0	0.00
5	Basketball	1	0	1	1.00
6	Bowling	0	0	0	0.00
7	Cheerleading	0	0	0	0.00
8	Crew	0	0	0	0.00
9	Cross-country running	0	0	0	0.00
10	Equestrian Sports	0	0	0	0.00
11	Fencing	0	1	1	2.00
12	Field Hockey	0	0	0	0.00
13	Football	0	0	0	0.00
14	Golf	0	0	0	0.00
15	Gymnastics	0	0	0	0.00
16	Ice Hockey	0	0	0	0.00
17	Lacrosse	0	0	0	0.00
18	Racquetball	1	0	1	1.00
19	Riflery	0	0	0	0.00
20	Rock climbing	0	0	0	0.00
21	Rugby	0	0	0	0.00
22	Sailing	0	0	0	0.00
23	Sand volleyball	0	0	0	0.00
24	Cross-country skiing	0	0	0	0.00
25	Skiing	0	0	0	0.00
26	Soccer	0	1	1	2.00
27	Softball	0	0	0	0.00
28	Squash	0	0	0	0.00
29	Swimming/diving	0	0	0	0.00
30	Table tennis	0	0	0	0.00
31	Tennis	0	1	1	2.00
32	Track and field	0	0	0	0.00
33	Triathalon	0	0	0	0.00
34	Ultimate Frisbee	0	0	0	0.00
35	Volleyball	1	0	1	1.00
36	Water polo	0	0	0	0.00
37	Weight lifting	0	0	0	0.00
38	Wrestling	0	0	0	0.00


<b>204</b> . Cor	204. Contacts Head of the Institution														
				Suffix											
Dr.	Sean		Decatur		President							president@kenyon.edu			


205.	Chief Ad	missions	Officer									
Social Title	First Name	Middle Name	Last Name	Suffix	Title	Phone Area Code	Phone Number	Phone Extension	Fax Area Code	Fax Number	Fax Extension	Email
Ms.	Diane		Anci		Vice President of Enrollment Management and Dean of Admissions and Financial Aid	740	427-5776		740	427-5770		admissions@kenyon.ed


206.	206. Freshman Application Contact																	
Social Title	First Name		Last Name	Suffix	Title	Phone Area Code			Fax Area Code	Fax Number	Fax Extension	Email	Address	City	:	State	Zip Code	Country
Ms.	Diane		Anci		Vice President of Enrollment Management and Dean of Admissions and Financial Aid	740	427-5776		740	427-5770		admissions@kenyon.edu	Ransom Hall	Gam	oier C	ЭН	43022	USA


Social First Name Name Last Name Suffix Title Phone Area Code Number Extension Code Number Extension Fax Fax Extension Email Address City State Zip Code Code  Ms. Erika Farfan Director of Institutional Research 740 427-5571 740 427-5878 farfane@kenyon.edu Drive Gambier OH 43022 US	207.	Survey (	Contact															
Title Name Name Name Code Number Extension Code Number Extension Code	Social	First	Middle	Last	Cuffin	Title	Phone Area	Phone	Phone	Fax Area	Fax	Fax	Email	Address	City	Chain	Zip	Country
Ms.         Erika         Farfan         Director of Institutional Research         740         427-5571         740         427-5878         farfane@kenyon.edu         1/03 College Drive         Gambier         OH         43022         US	Title	Name	Name	Name	Sumix		Code	Number	Extension	Code	Number	Extension	Email		City	State	Code	Country
	Ms.	Erika		Farfan			740	427-5571		740	427-5878		farfane@kenyon.edu	103 College Drive	Gambie	r OH	43022	USA

208. S	urvey Resp	ondent									
Social Title	First Name		Last Name	Suffix			Phone Number			Fax Extension	Email
Ms.	Ann		Palcisco		Associate Director of Institutional Research	740	427-5163	740	427-5878		palciscoa@kenyon.edu









213. INTERNAL USE ONLY -					
Text Response					
7034					
214. ContactID					
214. Contactib					
Value	Total				
215. Q_R					
213. Q_K					
Value		Total			
R_4U7KTWYbBpy5TgN		1			
216. MainInstCtrl					
Value	Total				
PN	1				
217. ExpenseTcy					
Value	Total				
218. MainFuncType					
Value	Total				
4YEAR	1				
219. DegBach					
Value X	Total				
··	<u>                                     </u>				
220 • 1					
220. AwardT	-				
Value	Total				